

PANE KOMBI 6,000 / 5 ROWS

TECHNICAL SPECIFICATION

Working width	Line width	Line length	Power requirement	Compressed air
= 600 mm (23.6")	= 1,560 mm (61.4")	= 7,700 mm (303.1")	= 6 kW (8 hp)	= 6-8 bar (87-116 psi)

CAPACITY

Rows	Pcs. / h (max.)	Dough absorption	Dough / h (max.)	Weight range / pc.
1-5	6,000	High dough ab- sorption and pre- proofed doughs *	Up to 800 kg (1,760 lb.) dough/h	25 - 200 g (0.06 - 0.44 lb.)

^{*} depending on recipe & dough

OPTIONS

- Additional roller knives PANE
 Additional moulding drums PANE
 Passauer oiling station PANE
- Stamping station PANE
 Stamping tool
 Sideway discharge belt SELECTA
- High performance UV sterilization SELECTA Bowl tipper PANE KOMBI Box tipper PANE KOMBI
- KEMPER KEY access control

PANE KOMBI 9,000 / 6 ROWS

TECHNICAL SPECIFICATION

Working width	Line width	Line height	Line length	Power requirement	Compressed air
■ 800 mm (31.5")	= 1,700 mm (67")	3,350 mm (132")	= 11,720 mm (461,4")	= 6 kW (8 hp)	■ 6-8 bar (87-116 psi)

CAPACITY

Rows	Pcs. / h (max.)	Dough absorption	Dough / h (max.)	Weight range / pc.
■ 1-6	9,000	High dough absorption and pre-proofed doughs *	Up to 960 kg (2,116 lb.) dough/h	= 25 - 180 g (0.06 - 0.4 lb.)

^{*} depending on recipe & dough

OPTIONS


- Additional roller knives PANE
 Additional moulding drums PANE
 Passauer oiling station PANE
- Stamping station PANE
 Stamping tool
 Stamping belt
 High performance UV sterilization
 Stamping module EVOLUTION
 Hygiene station EVOLUTION
 Steam generator EVOLUTION
- Bowl tipper PANE KOMBI Box tipper PANE KOMBI KEMPER KEY access control

PRODUCTS

- = Slit rolls = Longmoulded rolls = Kaiser rolls = Stamped rolls = Passauer rose rolls = Artisan square rolls
- Artisan round rolls

WP BAKERY GROUP USA


2 Trap Falls Road, Suite 105, Shelton, CT 06484 | PH: 203-929-6530 | FX: 203-929-7089 info@wpbakerygroupusa.com | www.wpbakerygroupusa.com





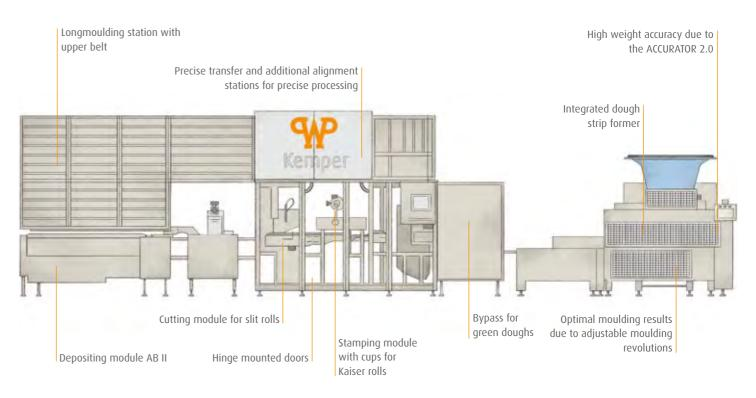
DOUGH PROTECTION AT THE HIGHEST LEVEL

A roll line that is feeded by a dough strip line? That is no mythical creature, but a new combination of a dough strip line and a classic roll line. The PANE KOMBI 6,000 combines the PANE with the SELECTA MODULAR, the PANE KOMBI 9,000 consists of a PANE and an EVOLUTION. Thanks to this combination, classic and artisan rolls can be produced particularly gentle.



BENEFITS PANE KOMBI 6,000 & 9,000

- Production of classic rolls like slit rolls or Kaiser rolls with an open crumbed structure
- Very gentle dough dividing and moulding
- Production of round, long and square rolls
- Larger product portfolio than with classic roll lines
- Processing of softer doughs than with classic head machines
- Good freshness of the rolls due to soft doughs



BENEFITS PANE KOMBI 9,000

The use of an EVOLUTION roll line behind the PANE head machine results in further advantages:

- 50% more capacity
- Stamping module with cups can be exchanged / expanded with a stamping module
- Wide opening doors for optimal access
- Expandability of the line due to the modular design of the EVOLUTION
- High availability of the line through the use of low-maintenance chains

